5 Simplex

UL, ULC, CSFM Listed; FM Approved; MEA (NYC) Acceptance*

Multi-Application Peripherals

Audible Notification Appliances Speakers, 25 or 70.7 VRMS, Wall or Ceiling Mount

Features

Fire alarm speakers with models for ceiling or wall mount:

- Four inch cone (102 mm) provides high quality tone and voice reproduction
- Multi-tapped design provides output power of ¼, ½, 1, or 2 W with either 25 or 70.7 VRMS input
- In/out wiring terminals for 18 AWG to 12 AWG
- Mounts to 4" square outlet box, 1 ½" deep with 1 ½" deep box extension
- Capacitor input for connection to supervised notification appliance circuits
- Rugged, high impact, flame retardant thermoplastic housings
- UL listed to Standard 1480
- ULC listed to Standard S541, refer to page 4 for required minimum wattage tap per housing type
- Compliant with NFPA 72, 520 Hz Low Frequency Signal Requirements for Sleeping Areas

Rectangular housing models feature:

- Appearance that complements TrueAlert strobes and speaker/strobes
- Red or white housings with "FIRE" lettering for surface or semi-flush wall mount
- Optional matching adapter skirts for covering surface mounted electrical boxes*
- · Optional red wire guard

Round housing models feature:

- Off-white color (no lettering) for flush mount on ceiling or wall
- Compatible with optional tile bridge 2905-9946

Introduction

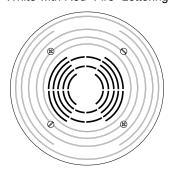
Simplex[®] 4902 Series speakers provide high quality sound for emergency fire alarm use as well as for background music. The moisture-repellent speaker is designed for smooth frequency response with minimal distortion.

The multi-tapped speaker transformer accommodates either 25 or 70.7 VRMS and provides an output of from ½ to 2 W to provide flexibility for satisfying the requirements of the installed conditions.

Rectangular housing models are for surface or semi-flush wall mount applications. Round housing models are typically for ceiling applications but can be wall mounted if desired. The rectangular housing speakers are designed to compliment the TrueAlert family of strobes and speaker/strobes, providing conventional, non-addressable speaker operation.



Rectangular Wall Mount Speakers are Available as Red with White "Fire" Lettering and White with Red "Fire" Lettering



Round Speakers are Available in Off-White (no lettering)

Specifications

·				
Dimensions, Rectangular Wall Mount Housings				
Housing Dimensions		5 1/8" H x 5" W x 1 1/2" D (130 mm x 127 mm x 38 mm)		
Depth into Box		2 ¾" (70 mm)		
Dimensions, R	ound Hous	ings		
Housing Dimensions		7 ½" Diameter, ½" D (191 mm x 13 mm)		
Depth into Box		2 ¾" (70 mm)		
General Specifications				
Input Voltage		25 or 70.7 VRMS		
Power Taps		1/4, 1/2, 1, and 2 W		
Input Terminal Ratings		18 to 12 AWG (0.82 mm ² to 3.31 mm ²)		
	Fire Alarm	400 to 4000 Hz		
Response General Signaling		125 to 12 kHz		
Sound Output		See information on page 4		
Temperature Range		32° to 100° F (0° to 38° C)		
Humidity Range		10% to 95% RH from 32° to 122° F (0° to 50° C)		

^{*} Refer to page 2 for guard and adapter skirt listing. This product has been approved by the California State Fire Marshal (CSFM) pursuant to Section 13144.1 of the California Health and Safety Code. See CSFM Listing 7320-0026:242 for allowable values and/or conditions concerning material presented in this document. Additional listings may be applicable; contact your local Simplex product supplier for the latest status. Listings and approvals under Simplex Time Recorder Co. are the property of Tyco Fire Protection Products.

Product Selection

Speakers

Model*	Model* Description		Dimensions	
4902-9716 (CA)	Rectangular housing, wall mount	Red with white "FIRE" lettering	5 1/8" H x 5" W x 1 1/2" D	
4902-9717 (CA)	speaker	White with red "FIRE" lettering	(130 mm x 127 mm x 38 mm)	
4902-9721 (CA)	Round housing speaker, ceiling or wall mount	Off-white (no lettering)	7 ½" Diameter x ½" D (191 mm x 13 mm)	

^{*} ULC listed model are designated with a CA suffix (4902-9716CA). Refer to Installation Instructions 574-765 for non-suffix model numbers and to Installation Instructions 579-324 for CA suffix model numbers.

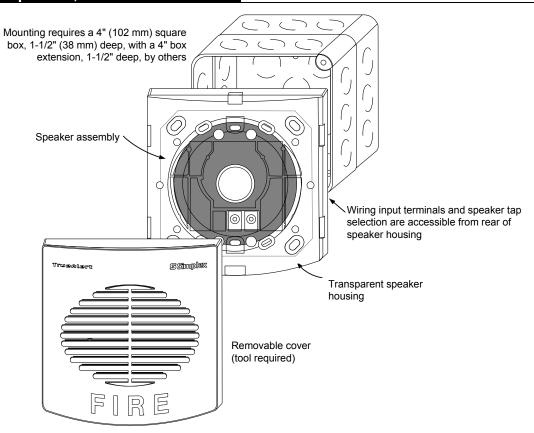
Mounting Adapters

Model		Description		Dimensions		
4905-9941	Red	Surface mount adapter skirt;	Use to cover surface mounted 1-1/2" deep box with 1-1/2"	5% " H x 5 ¼" W x 3 $\frac{3}{16}$ " D (136 mm x 133 mm x 81 mm) Total surface depth with speaker = 4 $\frac{5}{10}$ " (117 mm)		
4905-9942	White	(not ULC listed)	deep extension external to wall (see diagram on page 3)			
2905-9946	Tile bridge for 4902-9721 Speaker		See diagram on page 3			
4905-9931		Plate, red, for mounting to 2975-9 mounted vertical or horizontal)	8 ⁵ / ₁₆ " x 5 ³ / ₄ " x 0.060" Thick (211 mm x 146 mm x 1.5 mm)			
2975-9145	Red mo	Red mounting box, requires Adapter Plate 4905-9931		id mounting hoy requires Adanter Plate 4905-9931		7 %" x 5 1/s" x 2 3/4" D (200 mm x 130 mm x 70 mm)

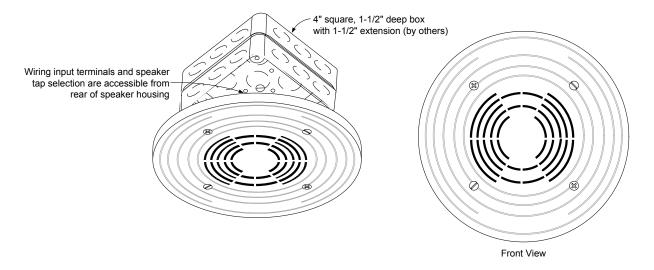
Covers and Guard

Model	Description		Dimensions
4905-9988	Red speaker cover with white "FIRE" lettering Interchangeable with		5 1/8" H x 5" W x 1 1/2" D
4905-9989	White speaker cover with red "FIRE" lettering	TrueAlert horns	(130 mm x 127 mm x 38 mm)
4905-9999	Red wire guard with mounting plate; compatible with semi-flush or surface mounted boxes; for use with 4" square electrical box mounting hole patterns only (UL listed by Space Age Electronics Inc.)		6 ½6" H x 6 ½6" W x 3 ½" D (154 mm x 154 mm x 79 mm)

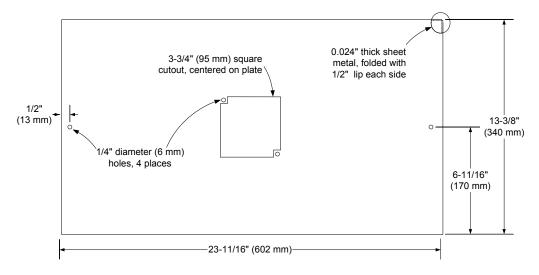
Wall Mount Speakers, Installation Reference



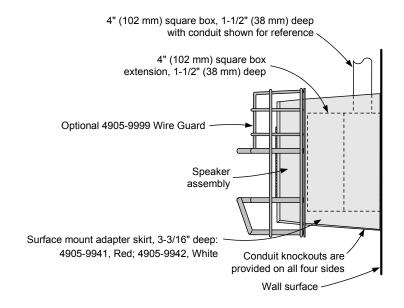
Round Speaker Installation Reference (typically ceiling mount, can be wall mounted)



2905-9946 Tile Bridge Dimensions



Surface Mounted Speaker Reference (Adapter Skirts are Not ULC listed)



3

S4902-0003-7 5/2014

Speaker Sound Output Specifications

Sound Output Ratings @ 10 ft (~3 m) per UL 1480 Reverberant Chamber Testing

Model T	Туре	Input Voltage	Selected Tap			
			1/4 W	½ W	1 W	2 W
4902-9716 4902-9717	Rectangular Housing	25 VRMS	80 dBA	83 dBA	85 dBA	88 dBA
		70.7 VRMS	79 dBA	82 dBA	85 dBA	88 dBA
4902-9721	Round Housing	25 or 70.7 VRMS	79 dBA	82 dBA	85 dBA	88 dBA

Sound Output Ratings @ 3 m (~10 ft) per ULC S541 Anechoic Chamber Testing

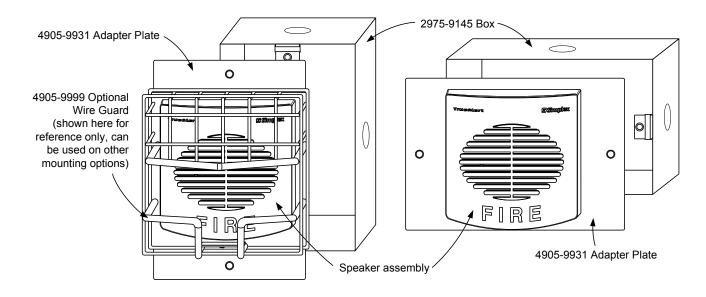
			Selected Tap			
Model	Туре	Input Voltage	1/4 W	½ W	1 W* (see note)	2 W* (see note)
4902-9716CA 4902-9717CA	Rectangular Housing*	25 VRMS or 70.7 VRMS	77 dBA	80 dBA	83 dBA	86 dBA
4902-9721CA	Round Housing*	25 VRMS or 70.7 VRMS	79 dBA	82 dBA	85 dBA	89 dBA

^{*} NOTE: ULC Fire Alarm applications require use of 1 W or 2 W tap for Round Housing speakers; and 2 W tap for Rectangular Housing speakers.

Speaker Polar Dispersion Reference (per ULC S541 Anechoic Chamber Testing)

Attenuation	Angle
-3 dB	30° off-axis
-6 dB	55° off-axis

4905-9931 Adapter Plate Installation Reference



TYCO, SIMPLEX, and the product names listed in this material are marks and/or registered marks. Unauthorized use is strictly prohibited. NFPA 72 and National Fire Alarm and Signaling Code are registered trademarks of the National Fire Protection Association (NFPA).

